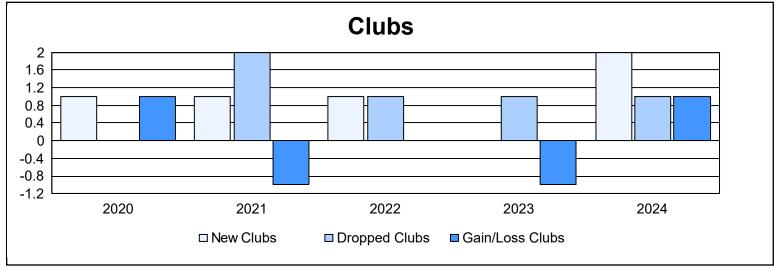
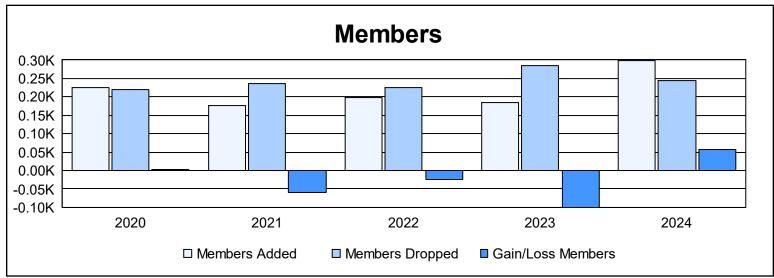
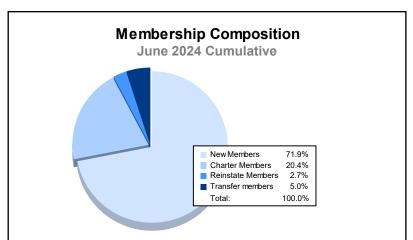
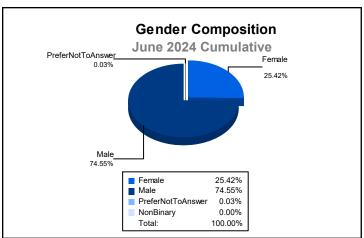
District 108 LA As of June 2024 Cumulative

Year	New Clubs	Dropped Clubs	Gain/ Loss Clubs	New Members	Charter Members	Reinstate Members	Transfer Members	Total Member Added	Total Members Dropped	Gain/ Loss Members
2019-2020	1	0	1	176	27	8	14	225	221	4
2020-2021	1	2	-1	101	33	5	37	176	237	-61
2021-2022	1	1	0	153	27	3	16	199	224	-25
2022-2023	0	1	-1	143	9	7	25	184	284	-100
2023-2024	2	1	1	215	61	8	15	299	243	56
Average	1	1	0	158	31	6	21	217	242	-25









MBR0065 Page 2 of 2 9/11/2024 1:36:51PM